
Epoliting Leaking

Rotting

Cracking

Husting Warping



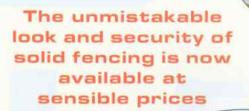
















Betta Panels and Walls Ltd have designed and developed this unique solid fence system that is virtually indestructable, leaning heavily on the latest composite technology and incorporating the natural properties of stone. All our panels are factory manufactured and deliverd as modules. We do not use any timber.

Our new and very cost effective wall system is simply Betta.

Standard Features of Solid Fencing Systems:

- Great Looking
- Improves Property Value
- Improves Security
- Ultra High Sound Absorption Properties
- Improves Swimming Pool Safety

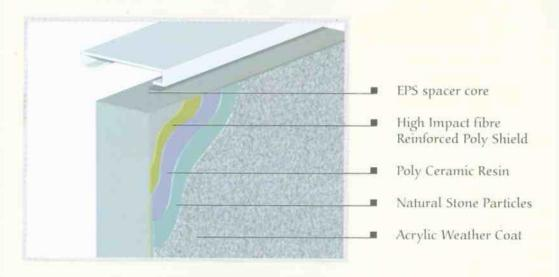
What Makes Betta Panels Better?

- Our wall won't Rot
- Our wall won't Warp
- Our wall won't Split
- Our wall won't Crack
- Our wall won't Rust
- Our wall is SUPER STRONG (upto 9 times that of timber)
- Our wall is maintenance free (Paint every 8 - 10 years)
- Our wall will cause little or no damage to your gardern or existing property.
- Our wall can be installed in as little as 2 days.
- Our wall can be used in commercial or residential situations
- Our wall will not BREAK YOUR BUDGET





Betta Panel and Walls have styles available that sit well in contempory/ beach/ commercial locations





Standard Panel Sizes Available:

1.0 x 2.0 meters

1.2 x 2.0 meters

1.5 x 2.0 meters

1.8 x 2.0 meters



LYADE

Call now for your no obligation, FREE Quote:



email:sales@fenceandgate.co.nz web: www.fenceandgate.co.nz

telephone: 837 3330 fax: 837 3331 p.o box 79 145 royal heights 3 tony street waitakere city